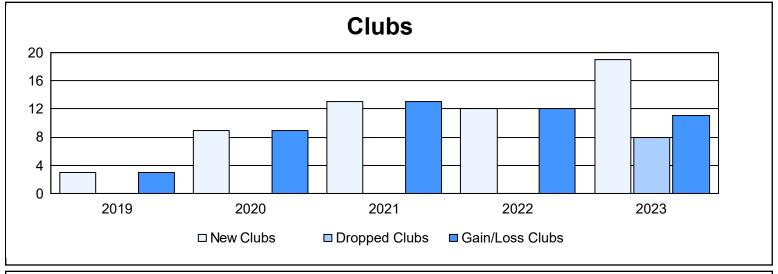
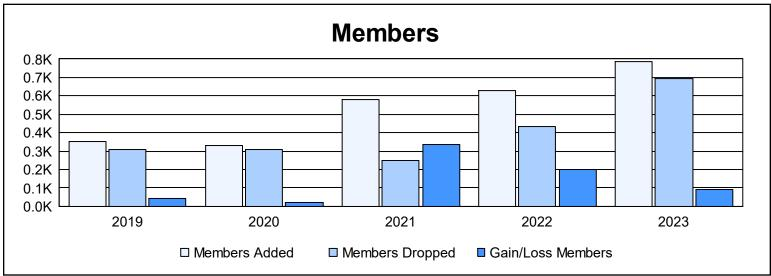
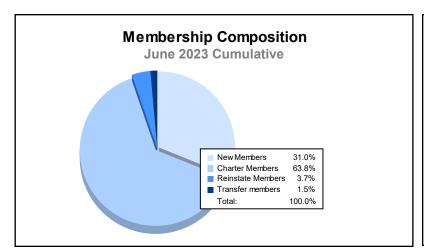
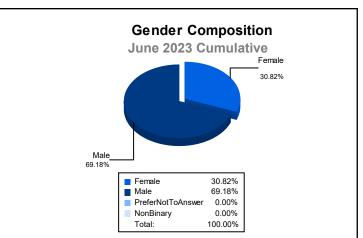
District 325 H As of June 2023 Cumulative

Year	New Clubs	Dropped Clubs	Gain/ Loss Clubs	New Members	Charter Members	Reinstate Members	Transfer Members	Total Member Added	Total Members Dropped	Gain/ Loss Members
2018-2019	3	0	3	222	104	22	2	350	310	40
2019-2020	9	0	9	113	203	13	1	330	309	21
2020-2021	13	0	13	240	330	12	0	582	247	335
2021-2022	12	0	12	282	320	24	5	631	433	198
2022-2023	19	8	11	244	502	29	12	787	695	92
Average	11	2	10	220	292	20	4	536	399	137









MBR0065 Page 2 of 2 5/10/2024 0:29:08PM